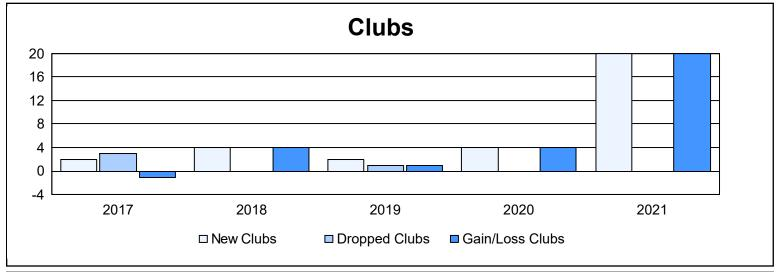
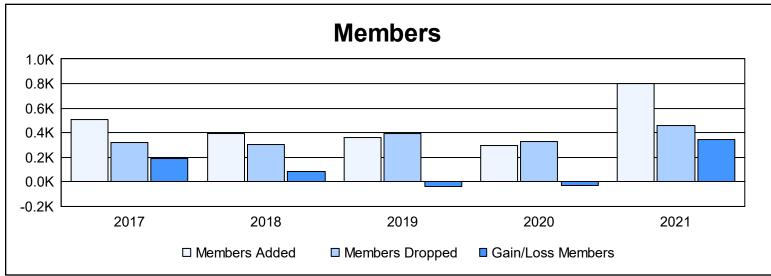
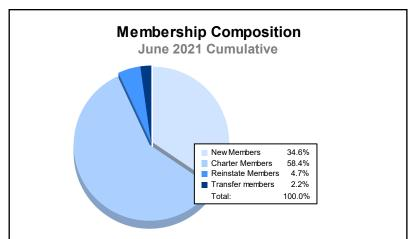
District 320 C

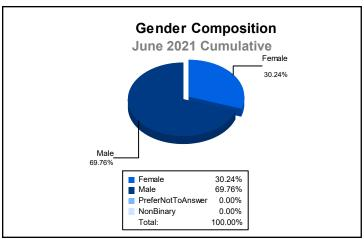
As of June 2021 Cumulative

Year	New Clubs	Dropped Clubs	Gain/ Loss Clubs	New Members	Charter Members	Reinstate Members	Transfer Members	Total Member Added	Total Members Dropped	Gain/ Loss Members
2016-2017	2	3	-1	355	65	85	3	508	322	186
2017-2018	4	0	4	269	97	18	5	389	303	86
2018-2019	2	1	1	267	70	16	5	358	394	-36
2019-2020	4	0	4	187	91	11	8	297	325	-28
2020-2021	20	0	20	277	468	38	18	801	455	346
Average	6	1	6	271	158	34	8	471	360	111









MBR0065 Page 2 of 2 11/15/2021 2:33:06AM